

## Agenda

- 1st Priority Mary Kern
- Market Share
- Market Inventory
- Market Conditions




# 1st Priority


Mary Kern



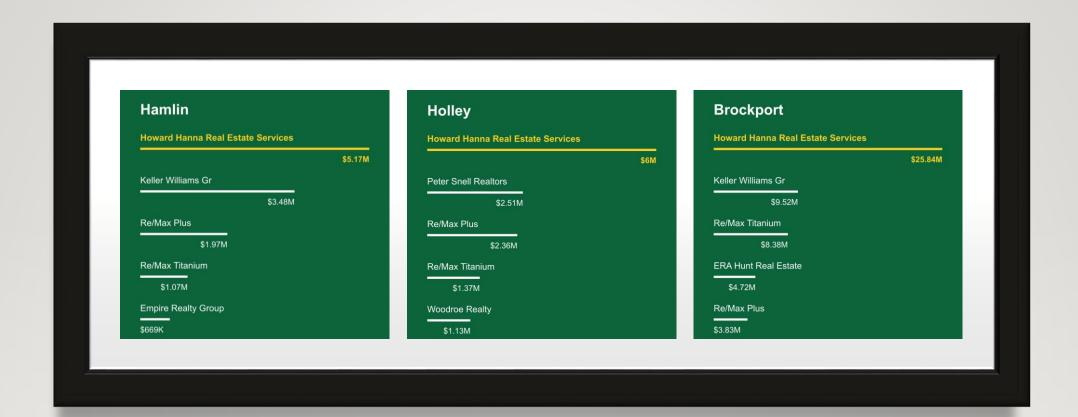
#### Automated Market Share (Lala Point)

- ->HSuite
- ->Marketing
- ->Automated Market Share (LALAPOINT)
  - Choose the desired area
    - Multiple ways to share!
      - Post Directly to Social Media
      - Video
      - Caption for Social Media
      - Graphics
      - Website
      - PDF for Presentations
      - Presentation Slide





We are #1 in Units



We are #1 in Volume

## Market Inventory



## Current Single Family & Condo for Sale (as of 9/5)

- Monroe County 512 (635)
- Orleans County 60 (60)
- Genesee County 58 (46)
- 14420 10 (21)
- Brockport School Dist. 17 (28)
- Albion School Dist. 23 (27)
- Kendall School Dist. 4 (5)
- Holley School Dist. 5 (4)
- Byron-Bergen School Dist. 4 (2)
- Hilton School Dist. 21



# Market Conditions





### Market Conditions – June – Brockport Office

Year	Listings	Written (Units)	Closed (Units)
′18	18.5	\$1,400,350 (9.5)	\$870,900 (8)
′19	9	\$1,323,500 (11)	\$796,125 (6)
′20	14	\$3,713,651 (23)	\$1,547,000 (11)
′21	10	\$3,748,000 (18)	\$2,786,330 (17)
<u> </u>	<u>11</u>	\$3,254,550 (18)	<u>\$2,693,450 (13)</u>
5 Year Avg	12.5	\$2,688,010 (16)	\$1,738,761 (11)
Diff +/-	-12%	21%	55%



### Market Conditions – July – Brockport Office

Year	Listings	Written (Units)	Closed (Units)
′18	5	\$1,305,500 (12)	\$561,800 (5)
′19	11	\$1,483,020 (13)	\$1,701,500 (12)
′20	4	\$3,575,300 (21)	\$2,747,727 (18)
′21	19	\$4,214,738 (25.5)	\$3,467,773 (22)
<u> </u>	<u>16</u>	\$2,376,900 (13)	<u>\$1,563,250 (12)</u>
5 Year Avg	11	\$2,591,091 (17)	\$2,008,410 (13.8)
Diff +/-	45%	-8%	-22%



Thanks for coming!